
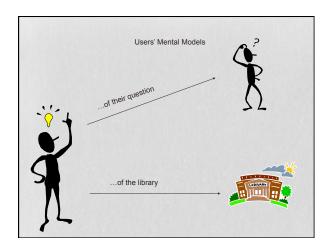
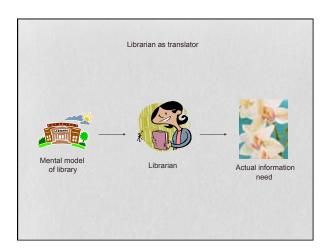
The Reference Interview: Time for a Tune-up	
An Infopeople Webinar	
Presenters: Ashley Burdick Liz Ruhland	
Tuesday, April 26, 2011 Hildie Kraus	
12:00 noon to 1 p.m.	
Infopeople webinars are supported in part by the U.S. Institute of Museum and Library Services under the provisions of the Library Services and Technology Act, administered in California by the State Librarian.	
Act, administered in Camorna by the State Librarian.	
	1
Aganda	
Agenda	
• The Arc of the Reference Interview	
 New Technologies for Conducting Reference Interviews Tailoring the Reference Interview to Different Ages 	
• Q & A	
The Arc of the Reference Interview	
Neierence interview	
Timeless elements of a successful reference interview	
How it is changing over time	







RUSA Guidelines

Reference and User Services Association

Guidelines for Behavioral Performance of Reference and Information Service Providers

- Approachability
- Interest
- Listening/Inquiring
- Searching
- Follow-up

http://www.ala.org/ala/mgrps/div/rusa/resources/guidelines/index.cfm

Open Questions

Open questions are questions that do not have an either/or or yes/no answer:

- We have a lot of books and other information on science. What kind of information are you looking for?
- What kind of information on orchids are you looking for?
- Please explain that in more detail / Please be more specific.
- Please tell me more about the sources that you may use for your assignment.
- How did this question arise?

Clarifying Questions


- What do you mean by X?
- Please give me an example.
- I don't know much about X. Can you help me to understand?

	_	 -	

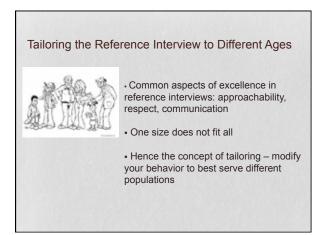
Verify You can't be sure that you really understand the question if you don't repeat it back to the user. Readers' Advisory Some open questions for Readers' Advisors: ■ Can you tell me about a book or author you've read and enjoyed? ■ What did you enjoy about that book (author/type of book)? ■ What are you in the mood for? If you found the perfect book today, what would it be like? ■ What kind of reading experience would you like to find? Trends in Reference Interviews ■ User Instruction ■ Roving Reference ■ Self-Service



Chat reference was more satisfying to the patron	
when the librarian:	
Used the patron's name during the reference interview	
 Communicated more receptively and listened more carefully 	
Searched with the patron	
Provided pointers Acked the patron whether the question was completely.	
 Asked the patron whether the question was completely answered 	
 Asked the patron to come back if they needed further 	
assistance - RUSA Guidelines for Behavioral Performance of Reference and Information Service Providers	
	1
Follow-up questions are	
extremely important.	
	-
	_
Other Considerations	
Other Considerations	
■ Different language conventions are more appropriate for	
different media	
■ Some patrons are more likely to use certain technologies	
■ Certain technologies are better-suited to some types of	
libraries	







Dealing with children



- Special challenges: recall memory not developed, vocabulary limited, difficulty asking for help
- Make the child's experience of reference positive
- Don't assume any knowledge explain!
- Accompany kids in search; make it fun

Homework Reference



- "Imposed query" identified and defined by Melissa Gross (2000); information request not generated by child
- If possible, look at the actual assignment
- Ask open questions; e.g., "How will this information be used?"
- If child is accompanied, establish eye contact with her and address her directly
- Get the child to talk about what he knows, not what he doesn't

Reference Interviews with Teens

- Special challenges: imposed queries, selfconsciousness, feelings about asking for help
- •What to call teens? Young adults, youth, adolescents, teenagers?
- Reference interviews important as first impression, gateway to library and staff
- •Get out from behind the reference desk

Specifics for Teen Reference

- Curb your impatience and be aware of judgmental comments. Be positive! "If we have more lead time on the next assignment...
- If patrons seem embarrassed about titles, topics etc., put them at ease: "Oh, that's a popular series...
- Even if asked for print resources, promote databases
- Help students narrow topics, learn how to research: narrate your

Special Needs Adult Reference



- Patrons with special needs include ESL learners; developmentally disabled people; physically-impaired
- These interviews require extra skill, patience, empathy and thoughtfulness
- Be respectful and aware of patrons' limitations and cultural difference

Special Needs Strategies

Language issues: Restate the question; ask the patron to write it down; frame difficulties as "I'm sorry. I'm

having a problem understanding people today"	
 Visual impairment: Ask how best you can help; make your voice express welcome; speak directly to patron if accompanied 	
 Hearing problems: Face the patron; ask how the patron would like to communicate; write if necessary 	
	eople.org], and has been supported <i>in part</i> by the U.S. Institute of Services and Technology Act, administered in California by the State

This Librarian. This material is licensed under a Creative Commons 3.0 Share & Share-Alike license. Use of this material should credit the author and funding source.

Reference Interviews with Seniors Special challenges include visual and auditory impairment; memory issues; discomfort with technology • But don't assume anything! Try to be conscious of biases you might have about older people Suggestions for Senior Reference · Ask if the patron would like to learn how to use the online catalog Apply patience and understanding in liberal Observe the niceties; use last name when in Q&A

Thank You!
Ashley Burdick
aburdick@pvld.org
Hildie Kraus Hildie.kraus@sdcounty.ca.gov
Liz Ruhland
lruhland@ccclib.org