

Agenda

- National Public Libraries Survey
- California's Survey
- New Data Elements & Policy
- Available Resources
- LibPAS Data Input Training
- Submitting Survey & Edit Checks
- Answers to Your FAQs



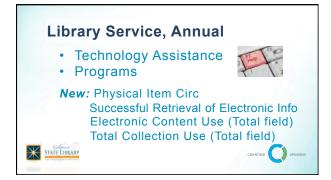


The National Public Libraries
Survey Considered accountly upon to 1984, the Public Libraries four-or (PLI) is prut declarities account on the size of public libraries in the Chines four-or.
From Linnery Exprise PLS Date Page of Time PLS Date.
"Current, accurate, and ongoing collection of library data is an essential foundation for quality library services in the United States" IMLS COUNTING OPHIDMS
https://www.imls.gov/research-evaluation/data-collection/public-libraries-survey

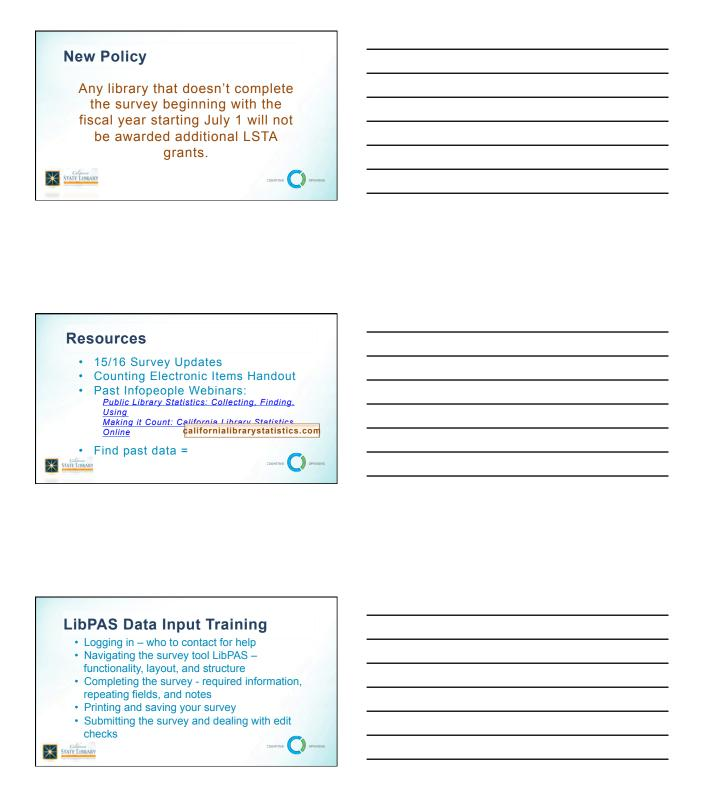
How is This Data Used? IMLS Researchers **Journalists Local Practitioners Policy Makers** The Public STATE LIBRARY California's Survey Includes state and IMLS questions 15/16 Survey open Sept 1 - Oct 7 Instructions & Passwords emailed to director by Sept 1 STATE LIBRARY What We Count/The Categories Directory Update • Library Service Population Salary Survey Outlets Electronic Library Staff Services Income Referenda Expenditures Mobile Libraries Collections Outlets STATE LIBRARY

Directory Update Library Administrative information Some "CSL Only" elements **NEW:** System Membership STATE LIBRARY **Population** Population obtained from CA Dept of Finance **UPDATE:** Children Borrowers definition STATE LIBRARY Income/Expenditures Revenue, State Funds California Library Literacy Services Broadband Expenditures – Actuals spent STATE LIBRARY




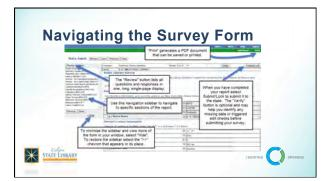





















Thank	c You!
	Lisa Dale lisa.dale@library.ca.gov
	916-653-7743
	Lindsay Thompson IIt@countingopinions.com 800-521-4930
STATE LIBRARY	This webinar was supported in whole or in part by the U.S. Institute of Museum and Library Services under the provisions of the Library Services and Technology Act, administered in California by the State Librarian.